



NOT FOR CONSTRUCTION


## **TULUWAT ISLAND**

PROPOSED DEVELOPMENT PHASES I-III

NOT TO SCALE LOCATIONS APPROXIMATE







ALL STRUCTURES TO BE BUILT USING REDWOOD PLANKS AND OTHER NATURAL MATERIALS UNDER SUPERVISION OF WIYOT TRIBAL MONITORS



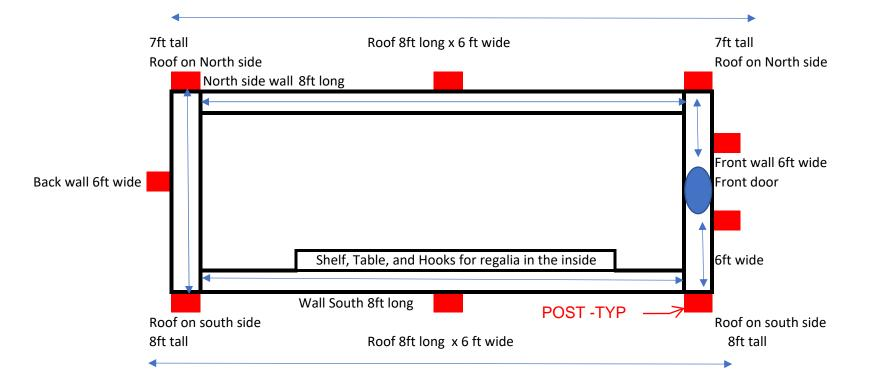


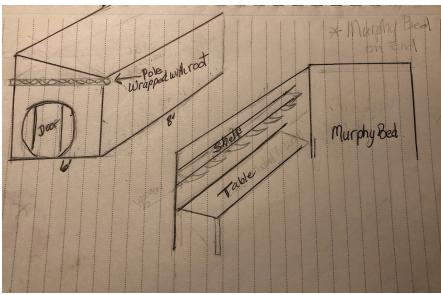
NOT FOR CONSTRUCTION

## **TULUWAT ISLAND**

PHASE I DEVELOPMENT VIEW FROM SAMOA BRIDGE

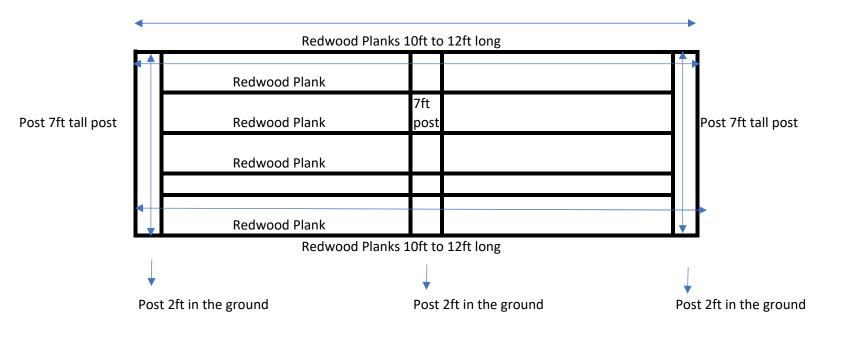
NOT TO SCALE LOCATIONS APPROXIMATE





DRESS HOUSE PLAN DIAGRAM - NOT TO SCALE

DRESS HOUSE CONCEPTUAL SKETCH by WIYOT ELDER LEONA WILKINSON



CEREMONIAL DANCE WALL ELEVATION DIAGRAM - NOT TO SCALE

NOTES:

ALL CORNER AND CENTER POSTS TO BE 2'-4' DEEP FOR FRAMING. THERE WILL BE NO CEMENT USED. TRIBAL MONITORS WILL BE ON SITE DURING CONSTRUCTION.

THE CEREMONIAL DANCE WALL WILL BE PUT UP AND TAKEN DOWN BEFORE/AFTER EACH CEREMONY AND STORED IN THE EXISTING SHED ON SITE. THE WALL WILL ALWAYS BE PLACED IN THE SAME LOCATION. TRIBAL MONITORS WILL BE ON SITE DURING THIS PROCESS.



NOT FOR CONSTRUCTION

## **TULUWAT ISLAND**

PHASE I SCHEMATIC PLANS

NOT TO SCALE LOCATIONS APPROXIMATE